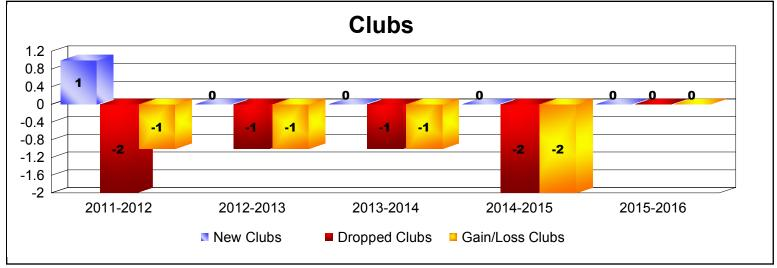
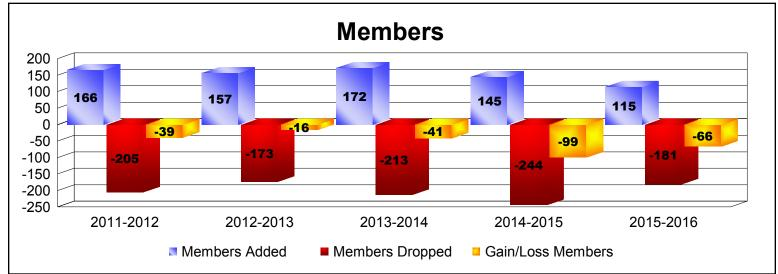
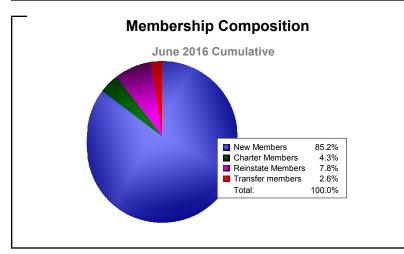
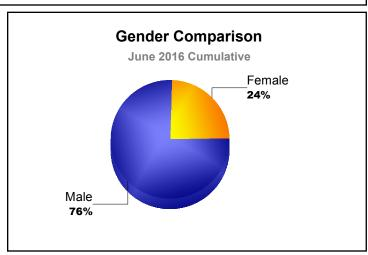
District 5 NE As of June 2016 Cumulative

Year	New Clubs	Dropped Clubs	Gain/ Loss Clubs	New Members	Charter Members	Reinstate Members	Transfer Members	Total Member Added	Total Members Dropped	Gain/ Loss Members
2011-2012	1	-2	-1	111	33	7	15	166	-205	-39
2012-2013	0	-1	-1	151	0	3	3	157	-173	-16
2013-2014	0	-1	-1	164	0	2	6	172	-213	-41
2014-2015	0	-2	-2	120	7	14	4	145	-244	-99
2015-2016	0	0	0	98	5	9	3	115	-181	-66
Average	0	-1	-1	129	9	7	6	151	-203	-52









MBR0065 Page 1 of 1 9/15/2016 10:41:11AM